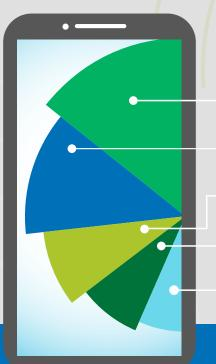


## Mobile Trade-In and Upgrade Industry Trends

Q2 2024 SUMMARY

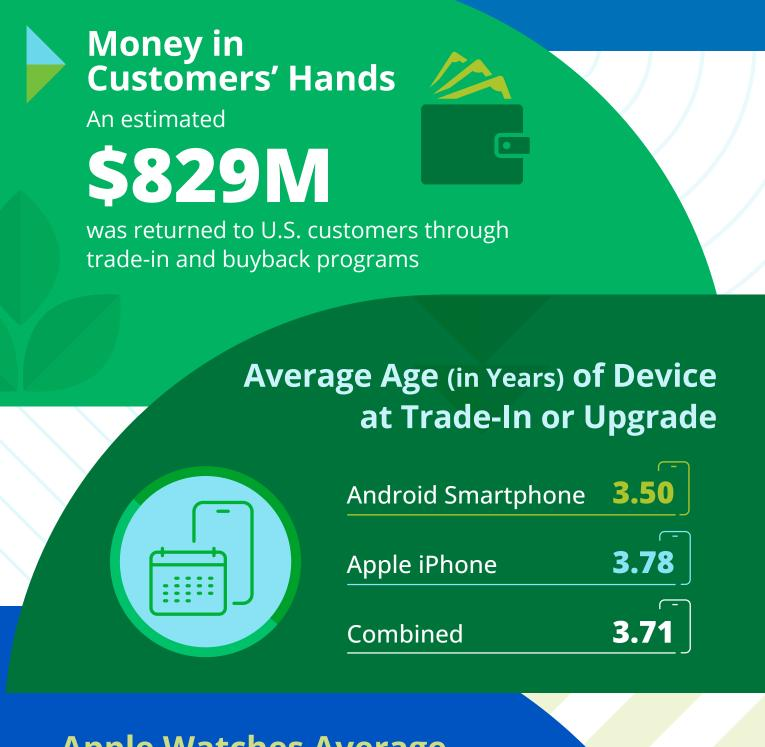
## Top 5 Devices Received From Trade-In and Upgrade Programs

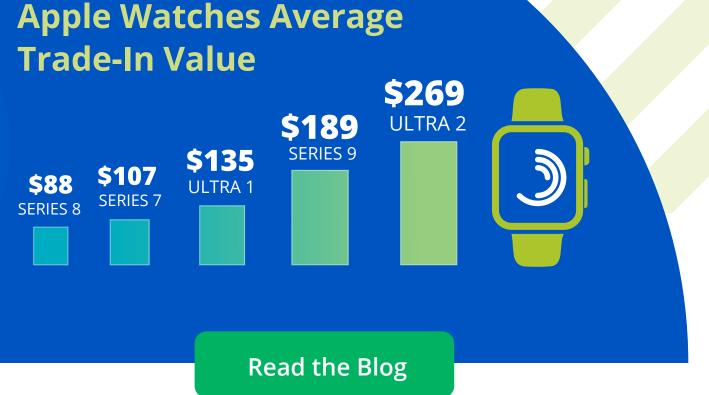


31.01%	iPhone 11
21.70%	iPhone 12
19.59%	iPhone 13
14.17%	iPhone 12 Pro Max
13.52%	iPhone 13 Pro Max

## **Average Trade-In Values (TIV)**

Android Smartphone - **\$103.45**  -Apple iPhone - **\$198.01**  -Overall Average \$141.02





Insights are based on information from Assurant.



## MS19698-0724 © 2024 Assurant, Inc.